

CERTIFICATE OF ANALYSIS

Purified AAV8-EMPTY (Lot# 22-352)

Storage Conditions

The AAV vectors should be stored at -80°C for long term usage. When storing for frequent use, 4°C is recommended. It's not recommended to store AAV vectors at -20°C.

Shelf Life

5 years when stored at -80°C. Minimize the freeze and thaw cycle.

Shipping Conditions

Dry ice overnight

Description

AAV8-Empty vector was produced in insect Sf9 cells by the infection with rBV-V288-inCap8inRep-hr. The vectors were purified through 2 rounds of CsCl ultracentrifugations. The CsCl was removed through buffer exchange with 2 PD-10 desalting columns.

AAV-Empty vector is for research use only, not for any human use.

QPCR Titer

2E+13 vg/mL

The titer of AAV8-Empty was determined with QPCR method using primers/probe corresponding to the AAV ITR Sequences.

Quality Control Data

The AAV vector was formulated in 1xPBS buffer pH7.4, containing 0.001% pluronic F-68, and sterilized with 0.22µm low protein-binding filter. SDS-PAGE and SimplyBlue Staining (Invitrogen) verified the purity of the vectors (Fig. 1). QPCR analysis determines the titers of the AAV samples.



AAV8-Empty

Μ

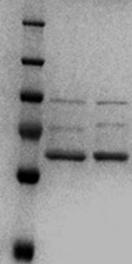


Fig. 1. SDS-PAGE and Instant Blue Staining of purified AAV8-Empty. Lane M, protein ladder; lane 2, AAV8-Empty (Lot# 22-352).

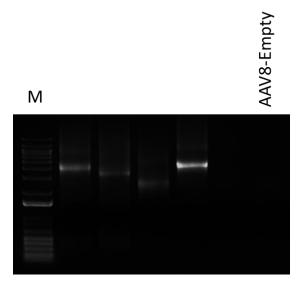


Fig. 2. Agarose Gel Electrophoresis and SYBR Staining of purified AAV8-Empty. Lane M, DNA ladder; lane 6, AAV8-Empty (Lot# 22-352).

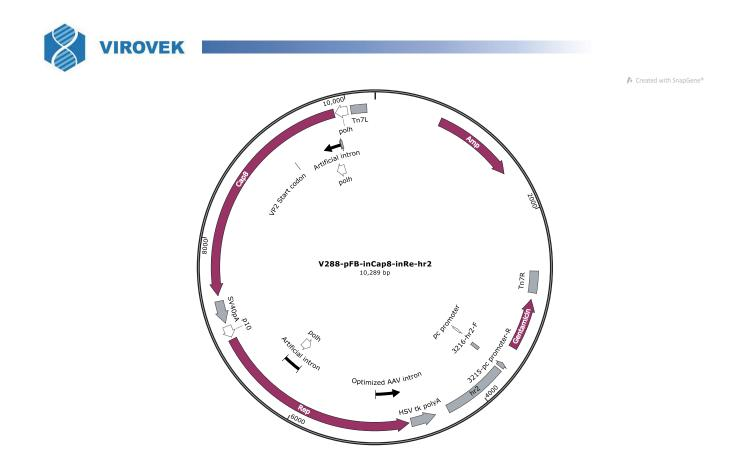


Fig. 2. The plasmid used to generate rBV-V288 for sf9 infection was V288-pFB-inCap8-inRephr2

Approved by: <u>Santanu Raychaudhuri</u>

Date: February 21, 2023