

CERTIFICATE OF ANALYSIS

Purified AAV8-empty (Lot 21-624)

(for research use only)

Storage Conditions

The AAV vectors should be stored at -80°C for long term usage. When storing for frequent use, 4°C is recommended. Avoid storing at -20°C. The plasmid should be stored at -20°C for long term usage.

Shelf Life

5 years when stored at -80°C. (AAV)

Shipping Conditions

Ice packs overnight

Description

AAV8-empty was produced in insect Sf9 cells by infection with rBV-inCap8-inRepCap-kozak-hr2 (V288) (Fig 2).

The vectors were purified through 2 rounds of CsCl ultracentrifugations. The CsCl was removed through buffer exchange with 2 PD-10 desalting columns. The AAVs are in 1xPBS+0.001% pluronic F-68 buffer.

The vectors are for research use only, not for any human use.

Capsid Titer

Lot 21-624: 2E+13 vg/ mL (final diluted)



Quality Control Data

The vectors were sterilized with 0.22µm filter. SDS-PAGE and InstantBlue Staining (Expedeon) verified the purity of the vectors (Fig. 1). OD analysis determined the capsid titers of the empty AAV samples.

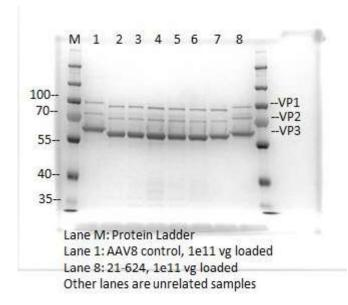
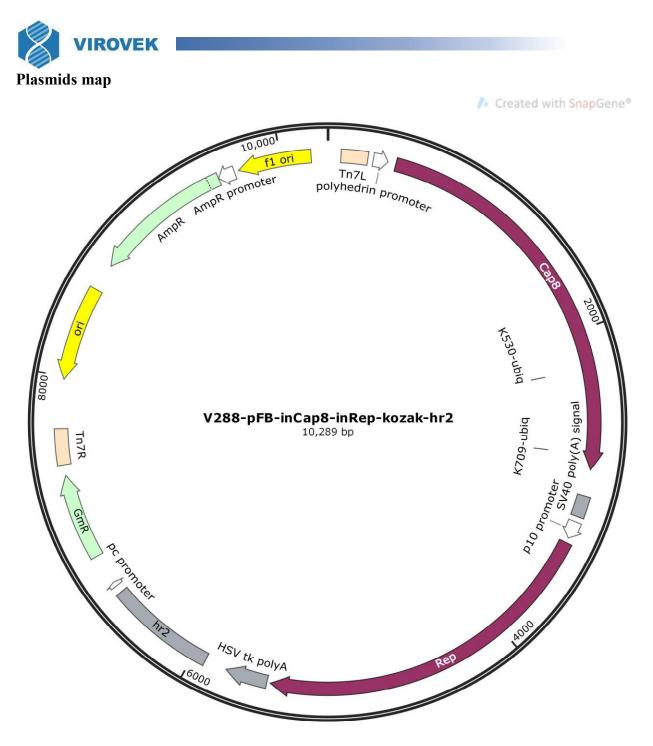
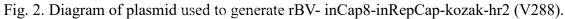


Fig. 1. SDS-PAGE and InstantBlue Staining of purified AAV8-empty (Lot: 21-624).





Approved by: nicky zhou <u>Tuesday, January 04, 2022</u>